Alt-R[™] CRISPR-Cas9 sgRNAs

Chemically synthesized and modified single guide RNAs for outstanding CRISPR performance and quality



* 3–5 business days for most standard requests. Custom requests may require additional manufacturing time.

Alt-R CRISPR-Cas9 single guide RNAs (sgRNAs) comprise both crRNA and tracrRNA sequences within a single molecule. Outstanding editing performance is observed at >95% of sites in Jurkat cells (Figure 1). Alt-R Cas9 sgRNAs are ideal for challenging conditions such as high nuclease environments or when co-delivered with Cas9 mRNA. They contain chemical modifications that provide increased stability, potency, and resistance against nuclease activity (Figure 2).

CUSTOMIZABLE sgRNAs TO FIT EVERY PROJECT AND EVERY BUDGET

Available in a wide range of deliverable sizes, Alt-R Cas9 sgRNAs can be customized to suit small and large experiments. They are available in tube or plate format in a variety of scales from 2 nmol and up. Further options for custom chemical modifications, additional purification, and custom formulation provide unparalleled flexibility to meet your experimental needs.

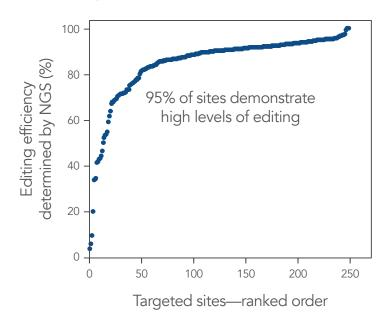


Figure 1. Alt-R CRISPR-Cas9 sgRNAs provide remarkable editing potency in Jurkat cells. Ribonucleoprotein (RNP) complexes were formed with Alt-R S.p. WT Cas9 Nuclease V3, combined with Alt-R Cas9 sgRNAs synthesized for 255 randomly selected Cas9 guide RNA sites across the human genome. RNP complexes (4 µM) were delivered into Jurkat cells (human T lymphocyte-derived cancer cells) via a Nucleofector[™] system (Lonza) in the presence of Alt-R Cas9 Electroporation Enhancer. Genome editing efficiencies were determined by target amplification followed by next generation sequencing on an Illumina instrument.

> WWW.IDTDNA.COM

genome editing 😽




Figure 2. Alt-R CRISPR-Cas9 sgRNA structure diagram. Chemical modifications on Alt-R CRISPR-Cas9 sgRNAs increase their stability, potency, and resistance against nuclease activity. Nucleotides shown in bold white are 2'OMe bases, and the asterisks indicate phosphorothioate linkages.

PRIME EDITING GUIDE RNA (pegRNA)

IDT now offers long pegRNAs (Figure 3) with purification, modification, and scale options. They can be ordered in tubes or plates, and most sequences are delivered in 3–5 business days. For more information, visit **go.idtdna.com/pegRNA**

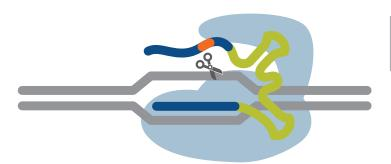


Figure 3. Schematic representation of pegRNA used for CRISPR prime editing. Prime editing uses a fusion protein of Cas9 H840A nickase and a reverse transcriptase (light blue), and a long guide RNA, called pegRNA. pegRNA is composed of targeting RNA (the lower dark blue), enzyme-binding region (green), and a region pairing to the cut strand of DNA (the upper dark blue). The orange region represents the new (edited) sequence.

ORDERING INFORMATION

Product	Size	How to order
Alt-R CRISPR-Cas9 sgRNA, in tubes or plates	2 nmol	Go to: www.idtdna.com/CRISPR-Cas9
	10 nmol	
	50 nmol	
	100 nmol	
	Larger scales available	Email: CRISPR@idtdna.com

> FOR MORE INFORMATION, VISIT WWW.IDTDNA.COM/CRISPR-Cas9

For Research Use Only. Not for use in diagnostic procedures.

© 2020 Integrated DNA Technologies, Inc. All rights reserved. Alt-R is a trademark of Integrated DNA Technologies, Inc. and registered in the USA. All other marks are the property of their respective owners. For specific trademark and licensing information, see www.idtdna.com/trademarks. CRS 4778 1020